

Executive Summary

Report for Hadley Junior High

Table of Contents

The 5Essentials	1
Effective Leaders	2
Collaborative Teachers	3
Involved Families	4
Supportive Environment	5
Ambitious Instruction	6
Research Supporting 5Essentials	7

5Essentials Overview

5Essentials Predicts School Improvement

School improvement is challenging work. Without strength in multiple areas, schools often struggle to improve. Researchers at the University of Chicago Consortium on Chicago School Research used 20 years of evidence to define five essential components of organization and climate related to improving schools. What they found is compelling. These researchers showed that schools strong on these Essentials are more likely to:

- improve student learning and attendance year after year;
- · graduate students from high school;
- improve student ACT scores;
- get students into college; and
- keep their teachers.

In fact, schools strong on at least 3 out of 5 Essentials are 10 times more likely to improve student learning.

5Essentials at Hadley Junior High

Hadley Junior High completed the 2018 Illinois 5Essentials Survey in 2018. The results of these surveys at indicate that **Hadley Junior High is** organized for improvement.

Each of the Essentials provides a different lens into the organizational and learning conditions at Hadley Junior High and provides guidance on how a school can organize its work:

Ambitious Instruction: Classes are challenging and engaging. More Implementation

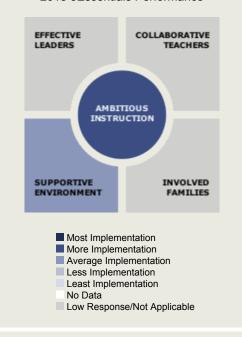
Effective Leaders: Principals And Teachers Implement A Shared Vision For Success. *Low Response/Not Applicable*

Collaborative Teachers: Teachers Collaborate To Promote Professional Growth. *Low Response/ Not Applicable*

Involved Families: The Entire Staff Builds Strong External Relationships. *Low Response/Not Applicable*

Supportive Environment: The School Is Safe, Demanding, And Supportive. *Average Implementation*

ut Hadley Junior High 2018 5Essentials Performance



State of Illinois

Survey Response Rates

Respondent Response Rate (The State of Illinois)

Students	91.7	(78%)
Teachers	46.3%	(84%)

Survey results are available to schools if they have at least 8 valid student or teacher responses and if at least 50% of their students or teachers responded.

Effective Leaders



Performance: Low Response/Not Applicable

In Schools With Effective Leaders, Principals And Teachers Work Together To Implement A Shared Vision. In Such Schools, People, Programs, And Resources Are Focused On A Vision For Sustained Improvement. Leaders:

Hadley Junior H Performance On Effect	•
Low Respons	e
Measures For Effectiv	ve Leaders
Program Coherence	Low Response
Teacher-Principal Trust	Low Response
Teacher Influence	Low Response
Instructional Leadership	Low Response

Performance On Effective Leaders Over Time

Most Implementation						
More Implementation						
Average Implementation	-	-0-		-0-	-	
Less Implementation						
Least Implementation						
	2014	2015	2016	2017	2018	
♦ This School	Simila	r Schools		Illinois		

Collaborative Teachers

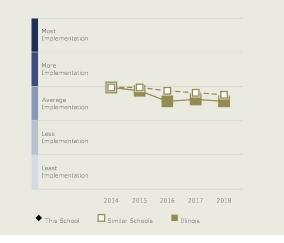


Performance: Low Response/Not Applicable

In Schools With Strong Collaborative Teachers, All Teachers Collaborate To Promote Professional Growth. In Such Schools, Teachers Are: active Partners In School Improvement, committed To The School, And On Professional Development.



Performance On Collaborative Teachers Over Time



Involved Families

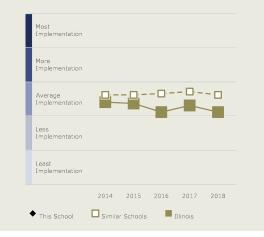


Performance: Low Response/Not Applicable

In Schools With Involved Families, The Entire Staff Builds Strong External Relationships. Such Schools: see Parents As Partners In Helping Students Learn, value Parents' Input And Participation In Advancing The School's Mission, And support Efforts To Strengthen Its Students' Community Resources.

Hadley Junior High Performance On Involved F	amilies
Low Response	
Measures For Involved Fa	milies
Teacher-Parent Trust	Low Response
Parent Involvement In School	Low Response
Parent Influence On Decision Making In Schools	Low Response

Performance On Over Time



Supportive Environment



Performance: Average Implementation

In Schools With A Supportive Environment, The School Is Safe, Demanding, And Supportive. In Such Schools: students Feel Safe In And Around The School, they Find Teachers Trust-worthy And Responsive To Their Academic Needs, all Students Value Hard Work, And teachers Push All Students Toward High Academic Performance.

Hadley Junior High Received A Score Of **57** Represents Its Aggregate Performance Across Five Key Indicators Of Supportive Environment:

- Peer Support For Academic Work (76 More)
- Academic Personalism (38 Less)
- Safety (51 Average)
- Student-Teacher Trust (62 More)

Hadley Junior High

Peerformance On Supportive Environment

Measures For Supportive Environment

Peer Support For Academic

Work

Academic Personalism

Safety

Safety

Student-Teacher Trust

Performance On Supportive Environment Over Time

Most Implementation					
More Implementation				.0	-
Average Implementation		46		48	57
Less Implementation					
Least Implementation					
	2014	2015	2016	2017	2018
♦ This School	🗖 Simila	r Schools	. •	Illinois	

Ambitious Instruction

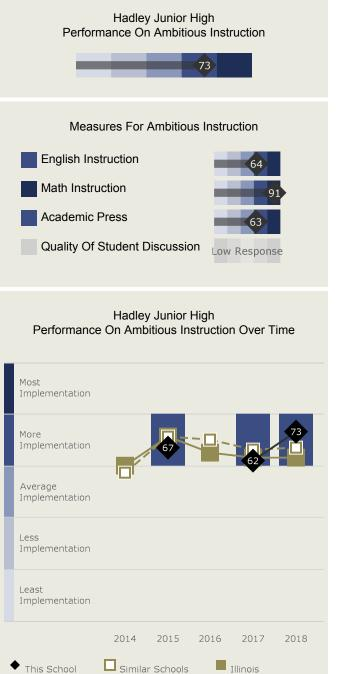


Performance: More Implementation

In Schools With Strong Ambitious Instruction, Classes Are Challenging And Engaging. The Instruction Is Clear, Well-structured, And Encourages Students To Build And Apply Knowledge. When Combined With A Supportive Environment, Ambitious Instruction Has The Most Direct Effect On Student Learning. It Is:

Hadley Junior High Received A Score Of **73** On Ambitious Instruction, Representing Its Aggregate Performance Across Four Key Indicators Of This Essential:

- English Instruction (64 More)
- Math Instruction (91 Most)
- Academic Press (63 More)
- Quality Of Student Discussion (Low Resp Or N/A)



Research Supporting 5Essentials

The 5Essentials School Reports For The State Of Illinois Are Derived From 20 Years Of Research On Improving Schools. The Raw Data For These Reports Are Based On A Comprehensive Core Of Over Than 80 Student And 150 Teacher Questions Compiled Into 22 Measures Of School Climate And Practice And Formed Into Five Essentials. As Measured By The Illinois 5Essentials Survey, Those Five Essentials Are Leading Indicators Of School Improvement. The Power Of 5Essentials Comes From Their Prediction Of School Success, The Intuitiveness Of The Overall Framework Components (Instruction, Environment, Leaders, Teachers, And Families), And The Reliability Of The Survey Measures.

As Detailed In The Seminal Book, *Organizing Schools For Improvement: Lessons From Chicago*, UEI Researchers Determined That There Are Five Essential Supports For School Success. These "5Essentials" Detail The Perspectives And Processes Central To The Delivery And Support Of Student Learning.

The 5Essentials Framework As Measured By Our Survey Instruments Is A Leading Indicator Of School Performance Now And Predictive Of The Future. Data From Over 650 Schools (Elementary And High Schools) Have Found Our Survey Measures To Predict Many Aspects Of Student And School Success, Before And After Controlling For School Type, Demographic Composition, Test Scores, And Socioeconomic Status. Our Principal Indication Of The Power Of The 5Essentials Is That University Of Chicago Analysis Of Two Natural Experiments Spanning A Total Of 15 Years Each Found That They Mattered Considerably: Schools Strong In 3-5 Essentials Were 10 Times More Likely To Improve Student Learning Substantially Compared To Schools Weak In 3-5 Essentials. This Evidence Came From Over 400 Elementary Schools Representing The Best And Worst In Illinois. Following Those Natural Experiments, We Have Found Our Survey Measures Reliably Predict School Success On A Variety Of Outcomes For Both High School And Elementary Schools, Including:

- ITBS Improvement
- ISAT Value-add
- EXPLORE To ACT Gains
- EXPLORE To PLAN Gains
- PLAN To ACT Gains
- Attendance Rates
- College Enrollment
- High School Graduation
- Freshman Grades
- Teacher Mobility
- Grades In College-preparatory Classes

References:

(Bryk, Et Al. 2010)(Selected By Education Next As One Of The Best Education Books Of The Decade: Http://educationnext.org/The-best-books-of-the-past-decade-according-to-ed-next-readers/) (Bryk, Et Al. 2010); (Easton, Ponisciak And Luppescu 2008); (Easton, Ponisciak And Luppescu 2008); (Allensworth, Correa And Ponisciak 2008); (Bryk, Et Al. 2010); (Roderick, Nagaoka, Et Al. 2008); (Allensworth And Easton 2007); (Allensworth And Easton 2007); (Allensworth, Ponisciak And Mazzeo 2009); (Allensworth, Nomi, Et Al. 2009); (Montgomery, Allensworth And Correa 2010)